# Porphyrin-Cored Arylether Dendrimers with Vinyl Groups in the Periphery

## So-yeon Lim, Daeock Choi,\* and Eun Ju Shin\*

Department of Chemistry, Sunchon National University, Suncheon, Jeonnam 540-742, Korea. \*E-mail: ejs@sunchon.ac.kr Received April 22, 2008

Benzyl arylether dendrimers with zinc porphyrin core and terminal vinyl groups have been synthesized and their photophysical properties and the influence of dendritic environments were investigated. Free base porphyrin-cored benzyl arylether dendrimers **1a-1c** and **3a-3c**, and their zinc derivatives **2a-2c** and **4a-4c** have been prepared. Absorption spectra are similar for all porphyrin-cored benzyl arylether dendrimers, except that absorption intensity at 280 nm increases in the higher generation of dendrimer. Fluorescence spectra are similar with two bands for all free base porphyrin dendrimers **1a-1c** and **3a-3c**, although fluorescence intensity ratio of shorter wavelength emission band to longer wavelength band varies with the generation of dendrimer. Emission efficiencies of **1a-1c** and **3a-3c** are lower than that of TTP. Emission efficiencies of **2a-2c** and **4a-4c** were affected negligibly with dendritic environments.

Key Words : Arylether dendrimer, Porphyrin, Absorption spectra, Fluorescence spectra

### Introduction

Natural photosynthesis converts light energy into chemical energy and its mimicry leads to design and development of a variety of artificial photosynthetic systems and optoelectronic devices such as solar cells.<sup>1-5</sup> Porphyrin in plants and photosynthetic bacteria plays a key role in the efficient capture of light energy and photoinduced electron transfer to reaction center.<sup>1-5</sup> A number of systems containing porphyrin moiety has been designed and prepared for molecular energy storage devices, artificial light-harvesting antenna, and long-range electron transfer systems. Optimum fabrication of covalently and noncovalently linked array composed of donor and acceptor units requires the efficient solar energy capture, efficient electron transfer, and inefficient back electron transfer. Dendrimers are the nano-sized material of current interest because of their structural uniqueness and a variety of potential applications for functional molecular devices.<sup>6</sup> Dendritic architecture allows feasible molecular design and well-defined structure, in which the position of porphyrin and other functional groups is precisely controlled. Various porphyrin-functionalized dendrimers<sup>7</sup> have been studied for numerous applications such as artificial photosynthesis,<sup>8-19</sup> optoelectronic device,<sup>20-23</sup> host-guest chemistry,<sup>24-26</sup> medical application,<sup>27,28</sup> and catalyst.<sup>29</sup>

It was known that treatment of the allyl end groups of dendrimer with Grubbs' Ru catalyst could afford the intramolecular polymerized product, through a ring-closing metathesis.<sup>30</sup> For porphyrin-core dendrimer with many homoallyl end-groups, Zimmerman *et al.*<sup>26</sup> reported that peripheral allyl groups are cross-linked by the treatment with Grubbs' Ru catalyst and the intramolecular-polymerized product was generated in the form of caged porphyrin, which is a precursor of synthetic host by molecular imprinting inside dendrimer. However, dendritic zinc porphyrins containing multiple terminal allyl groups in the dendrimer

periphery<sup>26</sup> have been scarcely reported, although it could not only locate multiple functional groups into the outmost dendritic layer by modification of terminal allyl groups, but also play a role as synthetic host through the intramolecular cross-linking and subsequent removal of porphyrin core.

In this study, various arylether dendrimers with porphyrin core and terminal vinyl groups have been synthesized and their photophysical properties and the influence of dendritic environments were investigated.

#### **Experimental Section**

Spectroscopic measurements. <sup>1</sup>H NMR spectra were measured on a 400 MHz Bruker Avance 400 NMR spectrometer in chloroform- $d_1$ . MALDI-TOF Mass spectra were measured on Applied Biosystem Voyager-DE' STR System 4407 Mass Spectrometer using 2,5-dihydroxybenzoic acid in THF as a matrix. Absorption spectra were recorded on a Shimadzu UV-2401PC spectrophotometer. Steady-state fluorescence spectra were recorded on a SLM-Aminco AB2 luminescence spectrophotometer. The concentrations were controlled so that the absorbances of the solutions at the excitation wavelength of 515 nm (for free base porphyrin derivatives) or 550 nm (for zinc porphyrin derivatives) have the value of 0.07-0.08, to avoid inner filter effects. Fluorescence quantum yields  $\Phi_f$  were determined using 5,10,15, 20-tetrakis(4-methylphenyl)porphyrin (TTP) as a standard  $(\Phi_f = 0.09 \text{ in CH}_2\text{Cl}_2)$  or zinc 5,10,15,20-tetrakis(4-methylphenyl)porphyrin (ZnTTP) as a standard ( $\Phi_f = 0.031$  in CH<sub>2</sub>Cl<sub>2</sub>).<sup>31,32</sup>

**Materials and synthesis.** The following materials were purchased from the indicated suppliers and used as received: Terakis(4-carboxyphenyl)porphyrin was purchased from TCI. 5-(4-Carboxyphenyl)-10,15,20-triphenylporphyrin<sup>33</sup> and Gn-OH<sup>34,35</sup> (n = 1-3) were prepared as described in the literature. 1-{3-(Dimethylamino)propyl}-3-ethylcarbodiimide

#### 1354 Bull. Korean Chem. Soc. 2008, Vol. 29, No. 7

hydrochloride (EDC), 4-dimethylamino-pyridine (DMAP), and dimethylformamide were purchased from Aldrich. Silica gel 60 (230-400 mesh, Merck) and silica gel 60  $F_{254}$  (Merck 25) were used for silica gel column chromatography. Methylene chloride, methanol, chloroform, and ethyl acetate were purchased from DAE JUNG Chemical Co. and solvents were dried and distilled by general purification methods.

General procedure for the preparation of 1a-1c. 5-(4-Carboxyphenyl)-10,15,20-triphenylporphyrin (1.0 equiv.) was dissolved in CH<sub>2</sub>Cl<sub>2</sub>/DMF (1:1) and then Gn-OH (4.9 equiv.), EDC (5.6 equiv.), and DMAP (5.6 equiv.) were added successively. The reaction mixture was stirred at room temperature. The solvents were removed in *vacuo* and then CH<sub>2</sub>Cl<sub>2</sub> and H<sub>2</sub>O were added to the resulting residue. The CH<sub>2</sub>Cl<sub>2</sub> layer was separated and successively washed with aqueous saturated NaCl solution and aqueous saturated NaHCO<sub>3</sub> solution. The CH<sub>2</sub>Cl<sub>2</sub> layer was dried with anhydrous MgSO<sub>4</sub> and concentrated under reduced pressure and the resulting residue was purified by preparative TLC using 33% ethyl acetate-hexane as the eluent to give **1a-1c**.

For example, in the case of synthesis of **1a**, 5-(4-carboxyphenyl)-10,15,20-triphenylporphyrin (80 mg, 0.11 mmol) was dissolved in 10 mL of CH<sub>2</sub>Cl<sub>2</sub>/DMF (1:1) and then G1-OH (0.14 g, 0.56 mmol), EDC (0.12 g, 0.62 mmol), and DMAP (76 mg, 0.62 mmol) were added successively. The reaction mixture was stirred at room temperature for 24 hours. The solvents were removed in *vacuo* and then CH<sub>2</sub>Cl<sub>2</sub> (20 mL) and H<sub>2</sub>O (20 mL) were added to the resulting residue. The next steps were accomplished according to the procedure described above.

**1a:** 40 mg (40% yield); <sup>1</sup>H NMR (400 MHz, CDCl<sub>3</sub>) δ 8.78-8.87 (m, 8H, pyrrole), 8.45 (d, 2H, J = 8.2 Hz, Por-<u>Ar</u>-CO<sub>2</sub>-), 8.31 (d, 2H, J = 8.2 Hz, Por-<u>Ar</u>-CO<sub>2</sub>-), 8.20-8.22 (m, 6H, Por-<u>phenyl</u>), 7.73-7.81 (m, 9H, Por-<u>phenyl</u>), 6.73 (d, 2H, J = 2.2 Hz, dendron-<u>Ar</u>-), 6.50 (t, 1H, J = 2.2 Hz, dendron-<u>Ar</u>-), 5.88-5.94 (m, 2H, -O-CH<sub>2</sub>-CH<sub>2</sub>-CH<sub>2</sub>-CH<sub>2</sub>), 5.47 (s, 2H, -CO<sub>2</sub>-C<u>H<sub>2</sub></u>-Ar-), 5.17-5.22 (m, 4H, -O-CH<sub>2</sub>-CH<sub>2</sub>-CH<sub>2</sub>-CH<sub>2</sub>-CH<sub>2</sub>-CH<sub>2</sub>-CH<sub>2</sub>-CH<sub>2</sub>-CH<sub>2</sub>-CH<sub>2</sub>-CH<sub>2</sub>-CH<sub>2</sub>-CH<sub>2</sub>-CH<sub>2</sub>-CH<sub>2</sub>-CH<sub>2</sub>-CH<sub>2</sub>-CH<sub>2</sub>-CH<sub>2</sub>-CH<sub>2</sub>-CH<sub>2</sub>-CH<sub>2</sub>-CH<sub>2</sub>-CH<sub>2</sub>-CH<sub>2</sub>-CH<sub>2</sub>-CH<sub>2</sub>-CH<sub>2</sub>-CH<sub>2</sub>-CH<sub>2</sub>-CH<sub>2</sub>-CH<sub>2</sub>-CH<sub>2</sub>-CH<sub>2</sub>-CH<sub>2</sub>-CH<sub>2</sub>-CH<sub>2</sub>-CH<sub>2</sub>-CH<sub>2</sub>-CH<sub>2</sub>-CH<sub>2</sub>-CH<sub>2</sub>-CH<sub>2</sub>-CH<sub>2</sub>-CH<sub>2</sub>-CH<sub>2</sub>-CH<sub>2</sub>-CH<sub>2</sub>-CH<sub>2</sub>-CH<sub>2</sub>-CH<sub>2</sub>-CH<sub>2</sub>-CH<sub>2</sub>-CH<sub>2</sub>-CH<sub>2</sub>-CH<sub>2</sub>-CH<sub>2</sub>-CH<sub>2</sub>-CH<sub>2</sub>-CH<sub>2</sub>-CH<sub>2</sub>-CH<sub>2</sub>-CH<sub>2</sub>-CH<sub>2</sub>-CH<sub>2</sub>-CH<sub>2</sub>-CH<sub>2</sub>-CH<sub>2</sub>-CH<sub>2</sub>-CH<sub>2</sub>-CH<sub>2</sub>-CH<sub>2</sub>-CH<sub>2</sub>-CH<sub>2</sub>-CH<sub>2</sub>-CH<sub>2</sub>-CH<sub>2</sub>-CH<sub>2</sub>-CH<sub>2</sub>-CH<sub>2</sub>-CH<sub>2</sub>-CH<sub>2</sub>-CH<sub>2</sub>-CH<sub>2</sub>-CH<sub>2</sub>-CH<sub>2</sub>-CH<sub>2</sub>-CH<sub>2</sub>-CH<sub>2</sub>-CH<sub>2</sub>-CH<sub>2</sub>-CH<sub>2</sub>-CH<sub>2</sub>-CH<sub>2</sub>-CH<sub>2</sub>-CH<sub>2</sub>-CH<sub>2</sub>-CH<sub>2</sub>-CH<sub>2</sub>-CH<sub>2</sub>-CH<sub>2</sub>-CH<sub>2</sub>-CH<sub>2</sub>-CH<sub>2</sub>-CH<sub>2</sub>-CH<sub>2</sub>-CH<sub>2</sub>-CH<sub>2</sub>-CH<sub>2</sub>-CH<sub>2</sub>-CH<sub>2</sub>-CH<sub>2</sub>-CH<sub>2</sub>-CH<sub>2</sub>-CH<sub>2</sub>-CH<sub>2</sub>-CH<sub>2</sub>-CH<sub>2</sub>-CH<sub>2</sub>-CH<sub>2</sub>-CH<sub>2</sub>-CH<sub>2</sub>-CH<sub>2</sub>-CH<sub>2</sub>-CH<sub>2</sub>-CH<sub>2</sub>-CH<sub>2</sub>-CH<sub>2</sub>-CH<sub>2</sub>-CH<sub>2</sub>-CH<sub>2</sub>-CH<sub>2</sub>-CH<sub>2</sub>-CH<sub>2</sub>-CH<sub>2</sub>-CH<sub>2</sub>-CH<sub>2</sub>-CH<sub>2</sub>-CH<sub>2</sub>-CH<sub>2</sub>-CH<sub>2</sub>-CH<sub>2</sub>-CH<sub>2</sub>-CH<sub>2</sub>-CH<sub>2</sub>-CH<sub>2</sub>-CH<sub>2</sub>-CH<sub>2</sub>-CH<sub>2</sub>-CH<sub>2</sub>-CH<sub>2</sub>-CH<sub>2</sub>-CH<sub>2</sub>-CH<sub>2</sub>-CH<sub>2</sub>-CH<sub>2</sub>-CH<sub>2</sub>-CH<sub>2</sub>-CH<sub>2</sub>-CH<sub>2</sub>-CH<sub>2</sub>-CH<sub>2</sub>-CH<sub>2</sub>-CH<sub>2</sub>-CH<sub>2</sub>-CH<sub>2</sub>-CH<sub>2</sub>-CH<sub>2</sub>-CH<sub>2</sub>-CH<sub>2</sub>-CH<sub>2</sub>-CH<sub>2</sub>-CH<sub>2</sub>-CH<sub>2</sub>-CH<sub>2</sub>-CH<sub>2</sub>-CH<sub>2</sub>-CH<sub>2</sub>-CH<sub>2</sub>-CH<sub>2</sub>-CH<sub>2</sub>-CH<sub>2</sub>-CH<sub>2</sub>-CH<sub>2</sub>-CH<sub>2</sub>-CH<sub>2</sub>-CH<sub>2</sub>-CH<sub>2</sub>-CH<sub>2</sub>-CH<sub>2</sub>-CH<sub>2</sub>-CH<sub>2</sub>-CH<sub>2</sub>-CH<sub>2</sub>-CH<sub>2</sub>-CH<sub>2</sub>-CH<sub>2</sub>-CH<sub>2</sub>-CH<sub>2</sub>-CH<sub>2</sub>-CH<sub>2</sub>-CH<sub>2</sub>-CH<sub>2</sub>-CH<sub>2</sub>-CH<sub>2</sub>-CH<sub>2</sub>-CH<sub>2</sub>-CH<sub>2</sub>-CH<sub>2</sub>-CH<sub>2</sub>-CH<sub>2</sub>-CH<sub>2</sub>-CH<sub>2</sub>-CH<sub>2</sub>-CH<sub>2</sub>-CH<sub>2</sub>-CH<sub>2</sub>-CH<sub>2</sub>-CH<sub>2</sub>-CH<sub>2</sub>-CH<sub>2</sub>-CH<sub>2</sub>-CH<sub>2</sub>-CH<sub>2</sub>-CH<sub>2</sub>-CH<sub>2</sub>-CH<sub>2</sub>-CH<sub>2</sub>-CH<sub>2</sub>-CH<sub>2</sub>-CH<sub>2</sub>-CH<sub>2</sub>-CH<sub>2</sub>-CH<sub>2</sub>-CH<sub>2</sub>-CH<sub>2</sub>-CH<sub>2</sub>-CH<sub>2</sub>-CH<sub>2</sub>-CH<sub>2</sub>-CH<sub>2</sub>-CH<sub>2</sub>-CH<sub>2</sub>-CH<sub>2</sub>-CH<sub>2</sub>-CH<sub>2</sub>-CH<sub>2</sub>-CH<sub>2</sub>-CH<sub>2</sub>-CH<sub>2</sub>-CH<sub>2</sub>-CH<sub>2</sub>-CH<sub>2</sub>-CH<sub>2</sub>-CH<sub>2</sub>-CH<sub>2</sub>-CH<sub>2</sub>-CH<sub>2</sub>-CH<sub>2</sub>-CH<sub>2</sub>-CH<sub>2</sub>-CH<sub>2</sub>-CH<sub>2</sub>-CH<sub>2</sub>-CH<sub>2</sub>-CH<sub>2</sub>-CH<sub>2</sub>-CH<sub>2</sub>-CH<sub>2</sub>-CH<sub></sub>

**1b:** Yield = 44%; <sup>1</sup>H NMR (400 MHz, CDCl<sub>3</sub>) δ8.78-8.86 (m, 8H, pyrrole), 8.45 (d, 2H, J = 8.2 Hz, Por-<u>Ar</u>-CO<sub>2</sub>-), 8.31 (d, 2H, J = 8.2 Hz, Por-<u>Ar</u>-CO<sub>2</sub>-), 8.20-8.22 (m, 6H, Por-<u>phenyl</u>), 7.73-7.79 (m, 9H, Por-<u>phenyl</u>), 6.41-6.82 (m, 9H, dendron-<u>Ar</u>-), 5.86-5.90 (m, 4H, -O-CH<sub>2</sub>-CH<sub>2</sub>-C<u>H</u>=CH<sub>2</sub>), 5.47 (s, 2H, -CO<sub>2</sub>-C<u>H<sub>2</sub></u>-Ar-), 5.05-5.19 (m, 8H, -O-CH<sub>2</sub>-CH<sub>2</sub>-CH=C<u>H<sub>2</sub>), 5.03 (s, 4H, -Ar-O-C<u>H<sub>2</sub></u>-Ar-), 4.0 (t, 8H, J =6.7 Hz, -O-C<u>H<sub>2</sub></u>-CH=CH<sub>2</sub>), 2.48-2.54 (m, 8H, -O-CH<sub>2</sub>-C<u>H<sub>2</sub>-CH=CH<sub>2</sub>), -2.78 (s, 2H, N<u>H</u>) ppm; MALDI-TOF MS m/z 1282.73 (M<sup>+</sup>) (Calculated for C<sub>85</sub>H<sub>78</sub>N<sub>4</sub>O<sub>8</sub>: 1282.58).</u></u>

**1c:** Yield = 14%; <sup>1</sup>H NMR (400 MHz, CDCl<sub>3</sub>)  $\delta$ 8.77-8.84 (m, 8H, pyrrole), 8.46 (d, 2H, J = 8.0 Hz, Por-<u>Ar</u>-CO<sub>2</sub>-), 8.29 (d, 2H, J = 8.0 Hz, Por-<u>Ar</u>-CO<sub>2</sub>-), 8.20-8.22 (m, 6H, Por-<u>phenyl</u>), 7.73-7.78 (m, 9H, Por-<u>phenyl</u>), 6.37-6.85 (m, 21H, dendron-<u>Ar</u>-), 5.80-5.89 (m, 8H, -O-CH<sub>2</sub>-CH<sub>2</sub>-CH<sub>2</sub>-CH<sub>2</sub>-CH<sub>2</sub>-CH<sub>2</sub>), 5.48 (s, 2H, -CO<sub>2</sub>-C<u>H<sub>2</sub>-Ar-</u>), 5.06-5.18 (m, 16H, -O-CH<sub>2</sub>- CH<sub>2</sub>-CH=C<u>H<sub>2</sub></u>), 5.03 (s, 4H, -Ar-O-C<u>H<sub>2</sub></u>-Ar-), 4.91 (s, 8H, -Ar-O-C<u>H<sub>2</sub></u>-Ar-), 3.99 (t, 16H, J = 6.7 Hz, -O-C<u>H<sub>2</sub></u>-CH<sub>2</sub>-CH<sub>2</sub>-CH<sub>2</sub>-CH<sub>2</sub>-CH<sub>2</sub>-CH<sub>2</sub>-CH<sub>2</sub>-CH<sub>2</sub>-CH<sub>2</sub>-CH<sub>2</sub>-CH<sub>2</sub>-CH<sub>2</sub>-CH<sub>2</sub>-CH<sub>2</sub>-CH<sub>2</sub>-CH<sub>2</sub>-CH<sub>2</sub>-CH<sub>2</sub>-CH<sub>2</sub>-CH<sub>2</sub>-CH<sub>2</sub>-CH<sub>2</sub>-CH<sub>2</sub>-CH<sub>2</sub>-CH<sub>2</sub>-CH<sub>2</sub>-CH<sub>2</sub>-CH<sub>2</sub>-CH<sub>2</sub>-CH<sub>2</sub>-CH<sub>2</sub>-CH<sub>2</sub>-CH<sub>2</sub>-CH<sub>2</sub>-CH<sub>2</sub>-CH<sub>2</sub>-CH<sub>2</sub>-CH<sub>2</sub>-CH<sub>2</sub>-CH<sub>2</sub>-CH<sub>2</sub>-CH<sub>2</sub>-CH<sub>2</sub>-CH<sub>2</sub>-CH<sub>2</sub>-CH<sub>2</sub>-CH<sub>2</sub>-CH<sub>2</sub>-CH<sub>2</sub>-CH<sub>2</sub>-CH<sub>2</sub>-CH<sub>2</sub>-CH<sub>2</sub>-CH<sub>2</sub>-CH<sub>2</sub>-CH<sub>2</sub>-CH<sub>2</sub>-CH<sub>2</sub>-CH<sub>2</sub>-CH<sub>2</sub>-CH<sub>2</sub>-CH<sub>2</sub>-CH<sub>2</sub>-CH<sub>2</sub>-CH<sub>2</sub>-CH<sub>2</sub>-CH<sub>2</sub>-CH<sub>2</sub>-CH<sub>2</sub>-CH<sub>2</sub>-CH<sub>2</sub>-CH<sub>2</sub>-CH<sub>2</sub>-CH<sub>2</sub>-CH<sub>2</sub>-CH<sub>2</sub>-CH<sub>2</sub>-CH<sub>2</sub>-CH<sub>2</sub>-CH<sub>2</sub>-CH<sub>2</sub>-CH<sub>2</sub>-CH<sub>2</sub>-CH<sub>2</sub>-CH<sub>2</sub>-CH<sub>2</sub>-CH<sub>2</sub>-CH<sub>2</sub>-CH<sub>2</sub>-CH<sub>2</sub>-CH<sub>2</sub>-CH<sub>2</sub>-CH<sub>2</sub>-CH<sub>2</sub>-CH<sub>2</sub>-CH<sub>2</sub>-CH<sub>2</sub>-CH<sub>2</sub>-CH<sub>2</sub>-CH<sub>2</sub>-CH<sub>2</sub>-CH<sub>2</sub>-CH<sub>2</sub>-CH<sub>2</sub>-CH<sub>2</sub>-CH<sub>2</sub>-CH<sub>2</sub>-CH<sub>2</sub>-CH<sub>2</sub>-CH<sub>2</sub>-CH<sub>2</sub>-CH<sub>2</sub>-CH<sub>2</sub>-CH<sub>2</sub>-CH<sub>2</sub>-CH<sub>2</sub>-CH<sub>2</sub>-CH<sub>2</sub>-CH<sub>2</sub>-CH<sub>2</sub>-CH<sub>2</sub>-CH<sub>2</sub>-CH<sub>2</sub>-CH<sub>2</sub>-CH<sub>2</sub>-CH<sub>2</sub>-CH<sub>2</sub>-CH<sub>2</sub>-CH<sub>2</sub>-CH<sub>2</sub>-CH<sub>2</sub>-CH<sub>2</sub>-CH<sub>2</sub>-CH<sub>2</sub>-CH<sub>2</sub>-CH<sub>2</sub>-CH<sub>2</sub>-CH<sub>2</sub>-CH<sub>2</sub>-CH<sub>2</sub>-CH<sub>2</sub>-CH<sub>2</sub>-CH<sub>2</sub>-CH<sub>2</sub>-CH<sub>2</sub>-CH<sub>2</sub>-CH<sub>2</sub>-CH<sub>2</sub>-CH<sub>2</sub>-CH<sub>2</sub>-CH<sub>2</sub>-CH<sub>2</sub>-CH<sub>2</sub>-CH<sub>2</sub>-CH<sub>2</sub>-CH<sub>2</sub>-CH<sub>2</sub>-CH<sub>2</sub>-CH<sub>2</sub>-CH<sub>2</sub>-CH<sub>2</sub>-CH<sub>2</sub>-CH<sub>2</sub>-CH<sub>2</sub>-CH<sub>2</sub>-CH<sub>2</sub>-CH<sub>2</sub>-CH<sub>2</sub>-CH<sub>2</sub>-CH<sub>2</sub>-CH<sub>2</sub>-CH<sub>2</sub>-CH<sub>2</sub>-CH<sub>2</sub>-CH<sub>2</sub>-CH<sub>2</sub>-CH<sub>2</sub>-CH<sub>2</sub>-CH<sub>2</sub>-CH<sub>2</sub>-CH<sub>2</sub>-CH<sub>2</sub>-CH<sub>2</sub>-CH<sub>2</sub>-CH<sub>2</sub>-CH<sub>2</sub>-CH<sub>2</sub>-CH<sub>2</sub>-CH<sub>2</sub>-CH<sub>2</sub>-CH<sub>2</sub>-CH<sub>2</sub>-CH<sub>2</sub>-CH<sub>2</sub>-CH<sub>2</sub>-CH<sub>2</sub>-CH<sub>2</sub>-CH<sub>2</sub>-CH<sub>2</sub>-CH<sub>2</sub>-CH<sub>2</sub>-CH<sub>2</sub>-CH<sub>2</sub>-CH<sub>2</sub>-CH<sub>2</sub>-CH<sub>2</sub>-CH<sub>2</sub>-CH<sub>2</sub>-CH<sub>2</sub>-CH<sub>2</sub>-CH<sub>2</sub>-CH<sub>2</sub>-CH<sub>2</sub>-CH<sub>2</sub>-CH<sub>2</sub>-CH<sub>2</sub>-CH<sub>2</sub>-CH<sub>2</sub>-CH<sub>2</sub>-CH<sub>2</sub>-CH<sub>2</sub>-CH<sub>2</sub>-CH<sub>2</sub>-CH<sub>2</sub>-CH<sub>2</sub>-CH<sub>2</sub>-CH<sub>2</sub>-CH<sub>2</sub>-CH<sub>2</sub>-CH<sub>2</sub>-CH<sub>2</sub>-CH<sub>2</sub>-CH<sub>2</sub>-CH<sub>2</sub>-CH<sub>2</sub>-CH<sub>2</sub>-CH<sub>2</sub>-CH<sub>2</sub>-CH<sub>2</sub>-CH<sub>2</sub>-CH<sub>2</sub>-CH<sub>2</sub>-CH<sub>2</sub>-CH<sub>2</sub>-CH<sub>2</sub>-CH<sub>2</sub>-CH<sub>2</sub>-CH<sub>2</sub>-CH<sub>2</sub>-CH<sub>2</sub>-CH<sub>2</sub>-CH<sub>2</sub>-CH<sub>2</sub>-CH<sub>2</sub>-CH<sub>2</sub>-CH<sub>2</sub>-CH<sub>2</sub>-CH<sub>2</sub>-CH<sub>2</sub>-CH<sub>2</sub>-CH<sub>2</sub>-CH<sub>2</sub>-CH<sub>2</sub>-CH<sub>2</sub>-CH<sub>2</sub>-CH<sub>2</sub>-CH<sub>2</sub>-CH<sub>2</sub>-CH<sub>2</sub>-CH<sub>2</sub>-CH<sub>2</sub>-CH<sub>2</sub>-CH<sub>2</sub>-CH<sub>2</sub>-CH<sub>2</sub>-CH<sub>2</sub>-CH<sub>2</sub>-CH<sub>2</sub>-CH<sub>2</sub>-CH<sub>2</sub>-CH<sub>2</sub>-CH<sub>2</sub>-CH<sub>2</sub>-CH<sub>2</sub>-CH<sub>2</sub>-CH<sub>2</sub>-CH<sub>2</sub>-CH<sub>2</sub>-CH<sub>2</sub>-CH<sub>2</sub>-CH<sub>2</sub>-CH<sub>2</sub>-CH<sub>2</sub>-CH<sub>2</sub>-CH<sub>2</sub>-CH<sub>2</sub>-CH<sub>2</sub>-CH<sub>2</sub>-CH<sub>2</sub>-CH<sub>2</sub>-CH<sub>2</sub>-CH<sub>2</sub>-CH<sub>2</sub>-CH<sub>2</sub>-CH<sub>2</sub>-CH<sub>2</sub>-CH<sub>2</sub>-CH<sub>2</sub>-CH<sub>2</sub>-CH<sub>2</sub>-CH<sub>2</sub>-CH<sub>2</sub>-CH<sub>2</sub>-CH<sub>2</sub>-CH<sub>2</sub>-CH<sub>2</sub>-CH<sub>2</sub>-CH<sub>2</sub>-CH<sub>2</sub>-CH<sub>2</sub>-C

CH=CH<sub>2</sub>), 2.44-2.53 (m, 16H, -O-CH<sub>2</sub>-C<u>H<sub>2</sub></u>- CH=CH<sub>2</sub>), -2.79 (s, 2H, N<u>H</u>) ppm; MALDI-TOF MS m/z 1987.23 (M<sup>+</sup>) (Calculated for  $C_{129}H_{126}N_4O_{16}$ : 1986.92).

General procedure for the preparation of 2a-2c. 1a-c (1.0 equiv.) was dissolved in MeOH/CH<sub>2</sub>Cl<sub>2</sub> (1:4) and then Zn(OAc)<sub>2</sub> (4.0 equiv.) was added. The reaction mixture was stirred at room temperature. The solvents were removed in *vacuo* and the resulting residue was purified by preparative TLC using 33% ethyl acetate-hexane as the eluent to give 2a-2c.

For example, in the case of synthesis of **2a**, **1a** (14 mg, 15  $\mu$ mol) was dissolved in 3 mL of MeOH/CH<sub>2</sub>Cl<sub>2</sub> (1:4) and then Zn(OAc)<sub>2</sub> (11 mg, 60  $\mu$ mol) was added. The reaction mixture was stirred at room temperature for 40 min.

**2a**; 12 mg (80% yield); <sup>1</sup>H NMR (400 MHz, CDCl<sub>3</sub>)  $\delta$ 8.88-8.95 (m, 8H, pyrrole), 8.45 (d, 2H, J = 7.5 Hz, Por-<u>Ar</u>-CO<sub>2</sub>-), 8.30 (d, 2H, J = 7.5 Hz, Por-<u>Ar</u>-CO<sub>2</sub>-), 8.21 (d, 6H, J = 5.9 Hz, Por-<u>phenyl</u>), 7.75 (d, 9H, J = 5.9 Hz, Por-<u>phenyl</u>), 6.72 (d, 2H, J = 2.2 Hz, dendron-<u>Ar</u>-), 6.48 (t, 1H, J = 2.2 Hz, dendron-<u>Ar</u>-) 5.87-5.97 (m, 2H, -O-CH<sub>2</sub>-CH<sub>2</sub>-CH<sub>2</sub>-CH<sub>2</sub>-CH<sub>2</sub>-CH<sub>2</sub>-CH<sub>2</sub>-Ar-), 5.11-5.21 (m, 4H, -O-CH<sub>2</sub>-CH<sub>2</sub>-CH<sub>2</sub>-CH<sub>2</sub>-CH<sub>2</sub>-CH<sub>2</sub>-CH<sub>2</sub>-CH<sub>2</sub>-CH<sub>2</sub>-CH<sub>2</sub>-CH<sub>2</sub>-CH<sub>2</sub>-CH<sub>2</sub>-CH<sub>2</sub>-CH<sub>2</sub>-CH<sub>2</sub>-CH<sub>2</sub>-CH<sub>2</sub>-CH<sub>2</sub>-CH<sub>2</sub>-CH<sub>2</sub>-CH<sub>2</sub>-CH<sub>2</sub>-CH<sub>2</sub>-CH<sub>2</sub>-CH<sub>2</sub>-CH<sub>2</sub>-CH<sub>2</sub>-CH<sub>2</sub>-CH<sub>2</sub>-CH<sub>2</sub>-CH<sub>2</sub>-CH<sub>2</sub>-CH<sub>2</sub>-CH<sub>2</sub>-CH<sub>2</sub>-CH<sub>2</sub>-CH<sub>2</sub>-CH<sub>2</sub>-CH<sub>2</sub>-CH<sub>2</sub>-CH<sub>2</sub>-CH<sub>2</sub>-CH<sub>2</sub>-CH<sub>2</sub>-CH<sub>2</sub>-CH<sub>2</sub>-CH<sub>2</sub>-CH<sub>2</sub>-CH<sub>2</sub>-CH<sub>2</sub>-CH<sub>2</sub>-CH<sub>2</sub>-CH<sub>2</sub>-CH<sub>2</sub>-CH<sub>2</sub>-CH<sub>2</sub>-CH<sub>2</sub>-CH<sub>2</sub>-CH<sub>2</sub>-CH<sub>2</sub>-CH<sub>2</sub>-CH<sub>2</sub>-CH<sub>2</sub>-CH<sub>2</sub>-CH<sub>2</sub>-CH<sub>2</sub>-CH<sub>2</sub>-CH<sub>2</sub>-CH<sub>2</sub>-CH<sub>2</sub>-CH<sub>2</sub>-CH<sub>2</sub>-CH<sub>2</sub>-CH<sub>2</sub>-CH<sub>2</sub>-CH<sub>2</sub>-CH<sub>2</sub>-CH<sub>2</sub>-CH<sub>2</sub>-CH<sub>2</sub>-CH<sub>2</sub>-CH<sub>2</sub>-CH<sub>2</sub>-CH<sub>2</sub>-CH<sub>2</sub>-CH<sub>2</sub>-CH<sub>2</sub>-CH<sub>2</sub>-CH<sub>2</sub>-CH<sub>2</sub>-CH<sub>2</sub>-CH<sub>2</sub>-CH<sub>2</sub>-CH<sub>2</sub>-CH<sub>2</sub>-CH<sub>2</sub>-CH<sub>2</sub>-CH<sub>2</sub>-CH<sub>2</sub>-CH<sub>2</sub>-CH<sub>2</sub>-CH<sub>2</sub>-CH<sub>2</sub>-CH<sub>2</sub>-CH<sub>2</sub>-CH<sub>2</sub>-CH<sub>2</sub>-CH<sub>2</sub>-CH<sub>2</sub>-CH<sub>2</sub>-CH<sub>2</sub>-CH<sub>2</sub>-CH<sub>2</sub>-CH<sub>2</sub>-CH<sub>2</sub>-CH<sub>2</sub>-CH<sub>2</sub>-CH<sub>2</sub>-CH<sub>2</sub>-CH<sub>2</sub>-CH<sub>2</sub>-CH<sub>2</sub>-CH<sub>2</sub>-CH<sub>2</sub>-CH<sub>2</sub>-CH<sub>2</sub>-CH<sub>2</sub>-CH<sub>2</sub>-CH<sub>2</sub>-CH<sub>2</sub>-CH<sub>2</sub>-CH<sub>2</sub>-CH<sub>2</sub>-CH<sub>2</sub>-CH<sub>2</sub>-CH<sub>2</sub>-CH<sub>2</sub>-CH<sub>2</sub>-CH<sub>2</sub>-CH<sub>2</sub>-CH<sub>2</sub>-CH<sub>2</sub>-CH<sub>2</sub>-CH<sub>2</sub>-CH<sub>2</sub>-CH<sub>2</sub>-CH<sub>2</sub>-CH<sub>2</sub>-CH<sub>2</sub>-CH<sub>2</sub>-CH<sub>2</sub>-CH<sub>2</sub>-CH<sub>2</sub>-CH<sub>2</sub>-CH<sub>2</sub>-CH<sub>2</sub>-CH<sub>2</sub>-CH<sub>2</sub>-CH<sub>2</sub>-CH<sub>2</sub>-CH<sub>2</sub>-CH<sub>2</sub>-CH<sub>2</sub>-CH<sub>2</sub>-CH<sub>2</sub>-CH<sub>2</sub>-CH<sub>2</sub>-CH<sub>2</sub>-CH<sub>2</sub>-CH<sub>2</sub>-CH<sub>2</sub>-CH<sub>2</sub>-CH<sub>2</sub>-CH<sub>2</sub>-CH<sub>2</sub>-CH<sub>2</sub>-CH<sub>2</sub>-CH<sub>2</sub>-CH<sub>2</sub>-CH<sub>2</sub>-CH<sub>2</sub>-CH<sub>2</sub>-CH<sub>2</sub>-CH<sub>2</sub>-CH<sub>2</sub>-CH<sub>2</sub>-CH<sub>2</sub>-CH<sub>2</sub>-CH<sub>2</sub>-CH<sub>2</sub>-CH<sub>2</sub>-CH<sub>2</sub>-CH<sub>2</sub>-CH<sub>2</sub>-CH<sub>2</sub>-CH<sub>2</sub>-CH<sub>2</sub>-CH<sub>2</sub>-CH<sub>2</sub>-CH<sub>2</sub>-CH<sub>2</sub>-CH<sub>2</sub>-CH<sub>2</sub>-CH<sub>2</sub>-CH<sub>2</sub>-CH<sub>2</sub>-CH<sub>2</sub>-CH<sub>2</sub>-CH<sub>2</sub>-CH<sub>2</sub>-CH<sub>2</sub>-CH<sub>2</sub>-CH<sub>2</sub>-CH<sub>2</sub>-CH<sub>2</sub>-CH<sub>2</sub>-CH<sub>2</sub>-CH<sub>2</sub>-CH<sub>2</sub>-CH<sub>2</sub>-CH<sub>2</sub>-CH<sub>2</sub>-CH<sub>2</sub>-CH<sub>2</sub>-CH<sub>2</sub>-CH<sub>2</sub>-CH<sub>2</sub>-CH<sub>2</sub>-CH<sub>2</sub>-CH<sub>2</sub>-CH<sub>2</sub>-CH<sub>2</sub>-CH<sub>2</sub>-CH<sub>2</sub>-CH<sub>2</sub>-CH<sub>2</sub>-CH<sub>2</sub>-CH<sub>2</sub>-CH<sub>2</sub>-CH<sub>2</sub>-CH<sub>2</sub>-CH<sub>2</sub>-CH<sub>2</sub>-CH<sub>2</sub>-CH<sub>2</sub>-CH<sub>2</sub>-CH<sub>2</sub>-CH<sub>2</sub>-CH<sub>2</sub>-CH<sub>2</sub>-CH<sub>2</sub>-CH<sub>2</sub>-CH<sub>2</sub>-CH<sub>2</sub>-CH<sub>2</sub>-CH<sub>2</sub>-CH<sub>2</sub>-CH<sub>2</sub>-CH<sub>2</sub>-CH<sub>2</sub>-CH<sub>2</sub>-CH<sub>2</sub>-CH<sub>2</sub>-CH<sub>2</sub>-CH<sub>2</sub>-CH<sub>2</sub>-CH<sub>2</sub>-CH<sub></sub>

**2b**; Yield = 31%; <sup>1</sup>H NMR (400 MHz, CDCl<sub>3</sub>)  $\delta$ 8.82-8.95 (m, 8H, pyrrole), 8.44 (d, 2H, J = 7.8 Hz, Por-<u>Ar</u>-CO<sub>2</sub>-), 8.30 (d, 2H, J = 7.8 Hz, Por-<u>Ar</u>-CO<sub>2</sub>-), 8.21 (d, 6H, J = 6.4 Hz, Por-<u>phenyl</u>), 7.75-7.78 (m, 9H, Por-<u>phenyl</u>), 6.41-6.82 (m, 9H, dendron-<u>Ar</u>-), 5.81-5.91 (m, 4H, -O-CH<sub>2</sub>-CH<sub>2</sub>-CH<sub>2</sub>-CH<sub>2</sub>-CH<sub>2</sub>), 5.47 (s, 2H, -CO<sub>2</sub>-C<u>H<sub>2</sub>-Ar-), 5.04-5.15 (m, 8H, -O-CH<sub>2</sub>-CH<sub>2</sub>-CH<sub>2</sub>-CH<sub>2</sub>-CH<sub>2</sub>-Ar-), 4.0 (t, 8H, J = 6.7 Hz, -O-C<u>H<sub>2</sub>-CH<sub>2</sub>-CH=CH<sub>2</sub>), 2.47-2.53 (m, 8H, -O-CH<sub>2</sub>-CH<sub>2</sub>-CH<sub>2</sub>-CH<sub>2</sub>-CH<sub>2</sub>-CH<sub>2</sub>-CH<sub>2</sub>-CH<sub>2</sub>-CH<sub>2</sub>-CH<sub>2</sub>-CH<sub>2</sub>-CH<sub>2</sub>-CH<sub>2</sub>-CH<sub>2</sub>-CH<sub>2</sub>-CH<sub>2</sub>-CH<sub>2</sub>-CH<sub>2</sub>-CH<sub>2</sub>-CH<sub>2</sub>-CH<sub>2</sub>-CH<sub>2</sub>-CH<sub>2</sub>-CH<sub>2</sub>-CH<sub>2</sub>-CH<sub>2</sub>-CH<sub>2</sub>-CH<sub>2</sub>-CH<sub>2</sub>-CH<sub>2</sub>-CH<sub>2</sub>-CH<sub>2</sub>-CH<sub>2</sub>-CH<sub>2</sub>-CH<sub>2</sub>-CH<sub>2</sub>-CH<sub>2</sub>-CH<sub>2</sub>-CH<sub>2</sub>-CH<sub>2</sub>-CH<sub>2</sub>-CH<sub>2</sub>-CH<sub>2</sub>-CH<sub>2</sub>-CH<sub>2</sub>-CH<sub>2</sub>-CH<sub>2</sub>-CH<sub>2</sub>-CH<sub>2</sub>-CH<sub>2</sub>-CH<sub>2</sub>-CH<sub>2</sub>-CH<sub>2</sub>-CH<sub>2</sub>-CH<sub>2</sub>-CH<sub>2</sub>-CH<sub>2</sub>-CH<sub>2</sub>-CH<sub>2</sub>-CH<sub>2</sub>-CH<sub>2</sub>-CH<sub>2</sub>-CH<sub>2</sub>-CH<sub>2</sub>-CH<sub>2</sub>-CH<sub>2</sub>-CH<sub>2</sub>-CH<sub>2</sub>-CH<sub>2</sub>-CH<sub>2</sub>-CH<sub>2</sub>-CH<sub>2</sub>-CH<sub>2</sub>-CH<sub>2</sub>-CH<sub>2</sub>-CH<sub>2</sub>-CH<sub>2</sub>-CH<sub>2</sub>-CH<sub>2</sub>-CH<sub>2</sub>-CH<sub>2</sub>-CH<sub>2</sub>-CH<sub>2</sub>-CH<sub>2</sub>-CH<sub>2</sub>-CH<sub>2</sub>-CH<sub>2</sub>-CH<sub>2</sub>-CH<sub>2</sub>-CH<sub>2</sub>-CH<sub>2</sub>-CH<sub>2</sub>-CH<sub>2</sub>-CH<sub>2</sub>-CH<sub>2</sub>-CH<sub>2</sub>-CH<sub>2</sub>-CH<sub>2</sub>-CH<sub>2</sub>-CH<sub>2</sub>-CH<sub>2</sub>-CH<sub>2</sub>-CH<sub>2</sub>-CH<sub>2</sub>-CH<sub>2</sub>-CH<sub>2</sub>-CH<sub>2</sub>-CH<sub>2</sub>-CH<sub>2</sub>-CH<sub>2</sub>-CH<sub>2</sub>-CH<sub>2</sub>-CH<sub>2</sub>-CH<sub>2</sub>-CH<sub>2</sub>-CH<sub>2</sub>-CH<sub>2</sub>-CH<sub>2</sub>-CH<sub>2</sub>-CH<sub>2</sub>-CH<sub>2</sub>-CH<sub>2</sub>-CH<sub>2</sub>-CH<sub>2</sub>-CH<sub>2</sub>-CH<sub>2</sub>-CH<sub>2</sub>-CH<sub>2</sub>-CH<sub>2</sub>-CH<sub>2</sub>-CH<sub>2</sub>-CH<sub>2</sub>-CH<sub>2</sub>-CH<sub>2</sub>-CH<sub>2</sub>-CH<sub>2</sub>-CH<sub>2</sub>-CH<sub>2</sub>-CH<sub>2</sub>-CH<sub>2</sub>-CH<sub>2</sub>-CH<sub>2</sub>-CH<sub>2</sub>-CH<sub>2</sub>-CH<sub>2</sub>-CH<sub>2</sub>-CH<sub>2</sub>-CH<sub>2</sub>-CH<sub>2</sub>-CH<sub>2</sub>-CH<sub>2</sub>-CH<sub>2</sub>-CH<sub>2</sub>-CH<sub>2</sub>-CH<sub>2</sub>-CH<sub>2</sub>-CH<sub>2</sub>-CH<sub>2</sub>-CH<sub>2</sub>-CH<sub>2</sub>-CH<sub>2</sub>-CH<sub>2</sub>-CH<sub>2</sub>-CH<sub>2</sub>-CH<sub>2</sub>-CH<sub>2</sub>-CH<sub>2</sub>-CH<sub>2</sub>-CH<sub>2</sub>-CH<sub>2</sub>-CH<sub>2</sub>-CH<sub>2</sub>-CH<sub>2</sub>-CH<sub>2</sub>-CH<sub>2</sub>-CH<sub>2</sub>-CH<sub>2</sub>-CH<sub>2</sub>-CH<sub>2</sub>-CH<sub>2</sub>-CH<sub>2</sub>-CH<sub>2</sub>-CH<sub>2</sub>-CH<sub>2</sub>-CH<sub>2</sub>-CH<sub>2</sub>-CH<sub>2</sub>-CH<sub>2</sub>-CH<sub>2</sub>-CH<sub>2</sub>-CH<sub>2</sub>-CH<sub>2</sub>-CH<sub>2</sub>-CH<sub>2</sub>-CH<sub>2</sub>-CH<sub>2</sub>-CH<sub>2</sub>-CH<sub>2</sub>-CH<sub>2</sub>-CH<sub>2</sub>-CH<sub>2</sub>-CH<sub>2</sub>-CH<sub>2</sub>-CH<sub>2</sub>-CH<sub>2</sub>-CH<sub>2</sub>-CH<sub>2</sub>-CH<sub>2</sub>-CH<sub>2</sub>-CH<sub>2</sub>-CH<sub>2</sub>-CH<sub>2</sub>-CH<sub>2</sub>-CH<sub>2</sub>-CH<sub>2</sub>-CH<sub>2</sub>-CH<sub>2</sub>-CH<sub>2</sub>-CH<sub>2</sub>-CH<sub>2</sub>-CH<sub>2</sub>-CH<sub>2</sub>-CH<sub>2</sub>-CH<sub>2</sub>-CH<sub>2</sub>-CH<sub>2</sub>-CH<sub>2</sub>-CH<sub>2</sub>-CH<sub>2</sub>-CH<sub>2</sub>-CH<sub>2</sub>-CH<sub>2</sub>-CH<sub>2</sub>-CH<sub>2</sub>-CH<sub>2</sub>-CH<sub>2</sub>-CH<sub>2</sub>-CH<sub>2</sub>-CH<sub>2</sub>-CH<sub>2</sub>-CH<sub>2</sub>-CH<sub>2</sub>-CH<sub>2</sub>-CH<sub>2</sub>-CH<sub>2</sub>-CH<sub>2</sub>-CH<sub>2</sub>-CH<sub>2</sub>-CH<sub>2</sub>-CH<sub>2</sub>-CH<sub>2</sub>-CH<sub>2</sub>-CH<sub>2</sub>-CH<sub>2</sub>-CH<sub>2</sub>-CH<sub>2</sub>-CH<sub>2</sub>-CH<sub>2</sub>-CH<sub></u></u></sub>

**2c**; Yield = 67%; <sup>1</sup>H NMR (400 MHz, CDCl<sub>3</sub>)  $\delta$ 8.82-8.95 (m, 8H, pyrrole), 8.38 (d, 2H, J = 8.1 Hz, Por-<u>Ar</u>-CO<sub>2</sub>-), 8.27 (d, 2H, J = 8.1 Hz, Por-<u>Ar</u>-CO<sub>2</sub>-), 8.20-8.26 (m, 6H, Por-<u>phenyl</u>), 7.74-7.77 (m, 9H, Por-<u>phenyl</u>), 6.41-6.80 (m, 21H, dendron-<u>Ar</u>-), 5.73-5.83 (m, 8H, -O-CH<sub>2</sub>-CH<sub>2</sub>-CH<sub>2</sub>-CH<sub>2</sub>-Q), 5.46 (s, 2H, -CO<sub>2</sub>-C<u>H<sub>2</sub>-Ar</u>-), 5.01-5.10 (m, 20H, -Ar-O-C<u>H<sub>2</sub>-Ar</u>-), 7.79 (t, 16H, J = 6.7 Hz, -O-C<u>H<sub>2</sub>-CH<sub>2</sub>-CH=CH<sub>2</sub>), 2.35-2.40 (m, 16H, -O-CH<sub>2</sub>-CH<sub>2</sub>-CH=CH<sub>2</sub>) ppm; MALDI-TOF MS m/z 2048.95 (M<sup>+</sup>) (Calculated for C<sub>129</sub>H<sub>124</sub>N<sub>4</sub>O<sub>16</sub>Zn: 2048.83).</u>

General procedure for the preparation of 3a-3c. Gn-OH (4.9 equiv.) was dissolved in DMF and then EDC (5.6 equiv.), DMAP (5.6 equiv.), and terakis(4-carboxyphenyl)-porphyrin (1.0 equiv.) were added successively. The reaction mixture was stirred at room temperature in the dark. The solvent was removed *in vacuo* and then CH<sub>2</sub>Cl<sub>2</sub> and H<sub>2</sub>O were added to the resulting residue. The CH<sub>2</sub>Cl<sub>2</sub> layer was separated and successively washed 3 times with H<sub>2</sub>O. The CH<sub>2</sub>Cl<sub>2</sub> layer was dried with MgSO<sub>4</sub> and concentrated under reduced pressure and the resulting residue was purified by

silica gel column chromatography using 5% ethyl acetatechloroform as the eluent and then further purified by preparative TLC using 2% methanol-chloroform as the eluent to give **3a-3c**.

For example, in the case of synthesis of **3a**, G1-OH (0.11 g, 0.43 mmol) was dissolved in 5 mL of DMF and then EDC (95 mg, 0.50 mmol), DMAP (61 mg, 0.50 mmol), and terakis(4-carboxyphenyl)porphyrin (70 mg, 89 imol) were added successively. The reaction mixture was stirred at room temperature for 2 days in the dark.

**3a:** 66 mg (44% yield); <sup>1</sup>H NMR (400 MHz, CDCl<sub>3</sub>)  $\delta$ 8.81 (s, 8H, pyrrole), 8.47 (d, 8H, J = 8.3 Hz, Por-<u>Ar</u>-CO<sub>2</sub>-), 8.29 (d, 8H, J = 8.3 Hz, Por-<u>Ar</u>-CO<sub>2</sub>-), 6.73 (d, 8H, J = 2.2Hz, dendron-<u>Ar</u>-), 6.50 (t, 4H, J = 2.2 Hz, dendron-<u>Ar</u>-) 5.88-5.96 (m, 8H, -O-CH<sub>2</sub>-CH<sub>2</sub>-C<u>H</u> =CH<sub>2</sub>), 5.47 (s, 8H, -CO<sub>2</sub>-C<u>H<sub>2</sub>-Ar</u>-), 5.11-5.22 (m, 16H, -O-CH<sub>2</sub>-CH<sub>2</sub>-CH=C<u>H<sub>2</sub></u>), 4.07 (t, 16H, J = 6.7 Hz, -O-C<u>H<sub>2</sub>-CH<sub>2</sub>-CH=CH<sub>2</sub>), 2.55-2.60 (m, 16H, -O-CH<sub>2</sub>- C<u>H<sub>2</sub>-CH=CH<sub>2</sub>), -2.82 (s, 2H, N<u>H</u>) ppm; MALDI-TOF MS m/z 1710.66 (M<sup>+</sup>) (Calculated for C<sub>108</sub>H<sub>102</sub>N<sub>4</sub>O<sub>16</sub>: 1710.74).</u></u>

**3b:** Yield = 19%; <sup>1</sup>H NMR (400 MHz, CDCl<sub>3</sub>)  $\delta$  8.83 (s, 8H, pyrrole), 8.47 (d, 8H, J = 8.3 Hz, Por-<u>Ar</u>-CO<sub>2</sub>-), 8.30 (d, 8H, J = 8.3 Hz, Por-<u>Ar</u>-CO<sub>2</sub>-), 6.82 (d, 8H, J = 2.2 Hz, dendron-<u>Ar</u>-), 6.64 (t, 4H, J = 2.2 Hz, dendron-<u>Ar</u>-), 6.61 (d, 16H, J = 2.2 Hz, dendron-<u>Ar</u>-), 6.42 (t, 8H, J = 2.2 Hz, dendron-<u>Ar</u>-), 5.81-5.91 (m, 16H, -O-CH<sub>2</sub>-CH<sub>2</sub>-C<u>H</u>=CH<sub>2</sub>), 5.48 (s, 8H, -CO<sub>2</sub>-C<u>H<sub>2</sub>-Ar-), 5.04-5.15 (m, 32H, -O-CH<sub>2</sub>-CH<sub>2</sub>-CH=C<u>H<sub>2</sub>), 5.03 (s, 16H, -Ar-O-C<u>H<sub>2</sub>-Ar-), 4.0 (t, 32H, J= 6.7 Hz, -O-C<u>H<sub>2</sub>-CH=CH<sub>2</sub>), 2.48-2.53 (m, 32H, -O-CH<sub>2</sub>-C<u>H=CH<sub>2</sub>), -2.80 (s, 2H, NH) ppm; MALDI-TOF MS m/z 3119.56 (M<sup>+</sup>) (Calculated for C<sub>196</sub>H<sub>198</sub>N<sub>4</sub>O<sub>32</sub>: 3119.40).</u></u></u></u></u>

**3c:** Yield = 17%; <sup>1</sup>H NMR (400 MHz, CDCl<sub>3</sub>)  $\delta$  8.79 (s, 8H, pyrrole), 8.45 (d, 8H, J = 8.2 Hz, Por-<u>Ar</u>-CO<sub>2</sub>-), 8.27 (d, 8H, J = 8.2 Hz, Por-<u>Ar</u>-CO<sub>2</sub>-), 6.82-6.35 (m, 84H, dendron-<u>Ar</u>-), 5.77-5.88 (m, 32H, -O-CH<sub>2</sub>-CH<sub>2</sub>-CH<sub>2</sub>-CH<sub>2</sub>), 5.47 (s, 8H, -CO<sub>2</sub>-C<u>H<sub>2</sub>-Ar</u>-), 5.04-5.15 (m, 64H, -O-CH<sub>2</sub>-CH<sub>2</sub>-CH<sub>2</sub>-CH<sub>2</sub>-CH<sub>2</sub>-CH<sub>2</sub>-CH<sub>2</sub>-CH<sub>2</sub>-CH<sub>2</sub>-CH<sub>2</sub>-Ar-), 3.93 (t, 64H, J = 6.7 Hz, -O-C<u>H<sub>2</sub>-CH<sub>2</sub>-CH<sub>2</sub>-CH<sub>2</sub>-CH<sub>2</sub>-CH<sub>2</sub>-CH<sub>2</sub>-CH<sub>2</sub>-CH<sub>2</sub>-CH<sub>2</sub>-CH<sub>2</sub>-CH<sub>2</sub>), 2.43-2.48 (m, 64H, -O-CH<sub>2</sub>-C<u>H<sub>2</sub>-CH=CH<sub>2</sub>), -2.83 (s, 2H, N<u>H</u>) ppm; MALDI-TOF MS m/z 5936.65 (M<sup>+</sup>) (Calculated for C<sub>372</sub>H<sub>390</sub>N<sub>4</sub>O<sub>64</sub>: 5936.74).</u></u>

General procedure for the preparation of 4a-4c. 3a-c (1.0 equiv.) was dissolved in MeOH/CH<sub>2</sub>Cl<sub>2</sub> (1:4) and then  $Zn(OAc)_2$  (4.0 equiv.) was added at room temperature. The reaction mixture was stirred at room temperature. The solvents were removed *in vacuo* and the resulting residue was purified by preparative TLC using 33% ethyl acetate-hexane as the eluent to give **4a-4c**.

For example, in the case of synthesis of **4a**, **3a** (22 mg, 13  $\mu$ mol) was dissolved in 3 mL of MeOH/CH<sub>2</sub>Cl<sub>2</sub> (1:4) and then Zn(OAc)<sub>2</sub> (9 mg, 51  $\mu$ mol) was added. The reaction mixture was stirred at room temperature for 40 min.

**4a:** 9 mg (39 % yield); <sup>1</sup>H NMR (400 MHz, CDCl<sub>3</sub>)  $\delta$ 8.91 (s, 8H, pyrrole), 8.45 (d, 8H, J = 8.1 Hz, Por-<u>Ar</u>-CO<sub>2</sub>-), 8.29 (d, 8H, J = 8.1 Hz, Por-<u>Ar</u>-CO<sub>2</sub>-), 6.71 (d, 8H, J = 2.1 Hz, dendron-<u>Ar</u>-), 6.47(t, 4H, J = 2.1 Hz, dendron-<u>Ar</u>-) 5.87-

5.97 (m, 8H, -O-CH<sub>2</sub>-CH<sub>2</sub>-C<u>H</u> =CH<sub>2</sub>), 5.44 (s, 8H, -CO<sub>2</sub>-C<u>H<sub>2</sub>-Ar-</u>), 5.10-5.21 (m, 16H, -O-CH<sub>2</sub>-CH<sub>2</sub>-CH=C<u>H<sub>2</sub></u>), 4.06 (t, 16H, J = 6.7 Hz, -O-C<u>H<sub>2</sub>-CH<sub>2</sub>-CH=CH<sub>2</sub></u>), 2.54-2.59 (m, 16H, -O-CH<sub>2</sub>- C<u>H<sub>2</sub>-CH=CH<sub>2</sub></u>) ppm; MALDI-TOF MS m/z 1772.51 (M<sup>+</sup>) (Calculated for C<sub>108</sub>H<sub>100</sub>N<sub>4</sub>O<sub>16</sub>Zn: 1772.64).

**4b:** Yield = 80%; <sup>1</sup>H NMR (400 MHz, CDCl<sub>3</sub>)  $\delta$  8.91 (s, 8H, pyrrole), 8.45 (d, 8H, J = 8.2 Hz, Por-<u>Ar</u>-CO<sub>2</sub>-), 8.30 (d, 8H, J = 8.2 Hz, Por-<u>Ar</u>-CO<sub>2</sub>-), 6.81 (d, 8H, J = 2.2 Hz, dendron-<u>Ar</u>-), 6.62 (t, 4H, J = 2.2 Hz, dendron-<u>Ar</u>-), 6.59 (d, 16H, J = 2.2 Hz, dendron-<u>Ar</u>-), 6.41 (t, 8H, J = 2.2 Hz, dendron-<u>Ar</u>-), 5.80-5.90 (m, 16H, -O-CH<sub>2</sub>-CH<sub>2</sub>-C<u>H</u>=CH<sub>2</sub>), 5.46 (s, 8H, -CO<sub>2</sub>-C<u>H<sub>2</sub></u>-Ar-), 5.03-5.14 (m, 48H, -O-CH<sub>2</sub>-CH<sub>2</sub>-CH=C<u>H<sub>2</sub>), 5.02 (s, 16H, -Ar-O-CH<sub>2</sub>-Ar-), 3.99 (t, 32H, J = 6.7 Hz, -O-C<u>H<sub>2</sub></u>-CH<sub>2</sub>-CH=CH<sub>2</sub>), 2.47-2.52 (m, 32H, -O-CH<sub>2</sub>-CH<sub>2</sub>-CH=CH<sub>2</sub>) ppm; MALDI-TOF MS m/z 3181.60 (M<sup>+</sup>) (Calculated for C<sub>196</sub>H<sub>196</sub>N<sub>4</sub>O<sub>32</sub>Zn: 3181.31).</u>

**4c:** Yield = 15%; <sup>1</sup>H NMR (400 MHz, CDCl<sub>3</sub>)  $\delta$  8.83 (s, 8H, pyrrole), 8.41 (d, 8H, J = 8.2 Hz, Por-<u>Ar</u>-CO<sub>2</sub>-), 8.26 (d, 8H, J = 8.2 Hz, Por-<u>Ar</u>-CO<sub>2</sub>-), 6.80 (d, 8H, J = 2.1 Hz, dendron-<u>Ar</u>-), 6.69 (d, 16H, J = 2.1 Hz, dendron-<u>Ar</u>-), 6.63 (t, 4H, J = 2.1 Hz, dendron-<u>Ar</u>-), 6.53 (t, 8H, J = 2.1 Hz, dendron-<u>Ar</u>-), 6.45 (d, 32H, J = 2.2 Hz, dendron-<u>Ar</u>-), 6.20 (t, 16H, J = 2.2 Hz, dendron-<u>Ar</u>-), 5.74-5.84 (m, 32H, -O-CH<sub>2</sub>-CH<sub>2</sub>-CH<sub>2</sub>-CH<sub>2</sub>-Ar-), 5.47 (s, 8H, -CO<sub>2</sub>-CH<sub>2</sub>-Ar-), 5.01-5.10 (m, 80H, -Ar-O-CH<sub>2</sub>-Ar- & -O-CH<sub>2</sub>-CH<sub>2</sub>-CH=CH<sub>2</sub>), 4.91 (s, 32H, -Ar-O-CH<sub>2</sub>-Ar-), 3.84 (t, 64H, J = 6.7 Hz, -O-CH<sub>2</sub>-CH<sub>2</sub>-CH=CH<sub>2</sub>), 2.37-2.42 (m, 64H, -O-CH<sub>2</sub>-CH=CH<sub>2</sub>) ppm; MALDI-TOF MS m/z 5998.88 (M<sup>+</sup>) (Calculated for C<sub>372</sub>H<sub>388</sub>N<sub>4</sub>O<sub>64</sub>Zn: 5998.65).

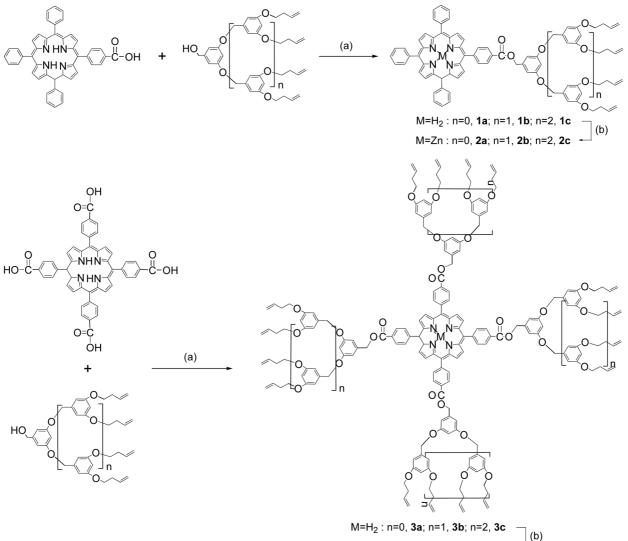
#### **Results and Discussion**

The porphyrin-incorporated arylether dendrimers are expected to act as light-harvesting antenna for energy transfer, as a number of peripheral C=C double bonds could be easily modified with various energy donors or acceptors. Benzyl arylether dendrimers with 3,5-bis(but-3-enyloxy)-phenyl groups in the periphery and porphyrin in the core **1a-1c** and **3a-3c**, and zinc porphyrin in the core **2a-2c** and **4a-4c** were prepared (Figure 1). Their photophysical properties and the influence of dendritic environments were investigated.

Absorption and fluorescence spectra of free base porphyrin-cored benzyl arylether dendrimers **1a-1c** and **3a-3c**, and their zinc derivatives **2a-2c** and **4a-4c** with porphyrin or zinc porphyrin in the core and 3,5-bis(but-3-enyloxy)phenyl groups in the periphery were measured in dichloromethane and the data are summarized in Table 1. Absorption and fluorescence ( $\lambda_{ex} = 515$  nm) spectra of free base porphyrincored arylether dendrimers **1a-1c** and **3a-3c** were shown in Figure 2 in comparison with those of 5,10,15,20-tetrakis(4methylphenyl)porphyrin (TTP) and similar to one another, except 280 nm band.

Absorption bands of 280 nm, 418 nm, 514-648 nm are due to dendron groups, Soret and Q absorption of porphyrin moiety, respectively. Absorption intensity at 280 nm increases in the higher generation of dendrimer. Fluorescence spectra

So-yeon Lim et al.



M=Zn : n=0, **4a**; n=1, **4b**; n=2, **4c** 

Reagents and conditions: (a) CH<sub>2</sub>Cl<sub>2</sub>, DMF, rt, EDC, DMAP; (b) CH<sub>2</sub>Cl<sub>2</sub>, CH<sub>3</sub>OH, rt, Zn(OAc)<sub>2</sub>

Figure 1. Synthesis of arylether dendrimers 1a-1c, 2a-2c, 3a-3c, and 4a-4c with porphyrin or zinc porphyrin in the core and 3,5-bis(but-3-enyloxy)phenyl groups in the periphery.

are similar with two bands at around 652 and 718 nm for all free base porphyrin-cored arylether dendrimers **1a-1c** and **3a-3c**, although fluorescence intensity ratio of 652 nm to 718 nm is different with one another and smaller than for TTP. Fluorescence quantum yields of **1a-1c** and **3a-3c** are similar irrespective of dendrimer generation and are lower than that of TTP. Under the dendritic environments, emission efficiencies of porphyrin decreases.

Absorption and fluorescence ( $\lambda_{ex} = 550$  nm) spectra of zinc porphyrin-cored arylether dendrimers **2a-2c** and **4a-4c** were shown in Figure 3 in comparison with those of zinc 5,10,15,20-tetrakis(4-methylphenyl)porphyrin (ZnTTP) and similar to one another, except the 280 nm band and remarkable red shift in **4c**. Absorption intensity at 280 nm increases in the higher generation of dendrimer. Absorption bands of 280 nm, 420 nm, 547-592 nm are due to dendron groups, Soret and Q absorption of zinc porphyrin moiety, respectively. Fluorescence spectra are similar with two bands at around

Table 1. Absorption and fluorescence spectral data of free base porphyrin-cored benzyl arylether dendrimers **1a-1c** and **3a-3c**, and their zinc derivatives **2a-2c** and **4a-4c** in dichloromethane

Compound	$\lambda_{\mathrm{a}}^{\mathrm{max}}$	$\lambda_{ m f}^{ m max}$	$\Phi_{ m f}$
<b>1</b> a	418, 515, 550, 589, 645	651,715	0.076
1b	418, 514, 550, 591, 644	651,715	0.069
1c	418, 514, 550, 592, 645	651,715	0.070
<b>3</b> a	420, 515, 550, 590, 643	651,715	0.071
3b	420, 514, 550, 590, 644	651,715	0.072
3c	421, 515, 550, 591, 646	651,715	0.077
TTP	419, 516, 551, 592, 648	651, 715	0.090
2a	419, 547, 586	596, 646	0.030
2b	419, 547, 587	596, 646	0.032
2c	420, 549, 590	599, 646	0.035
<b>4</b> a	421, 548, 589	599, 645	0.039
<b>4b</b>	421, 549, 589	598, 645	0.038
<b>4</b> c	423, 553, 592	602,650	0.042
ZnTTP	420, 548, 586	596, 646	0.031

Porphyrin-Cored Arylether Dendrimers with Vinyl Groups in the Periphery Bull. Korean Chem. Soc. 2008, Vol. 29, No. 7 1357

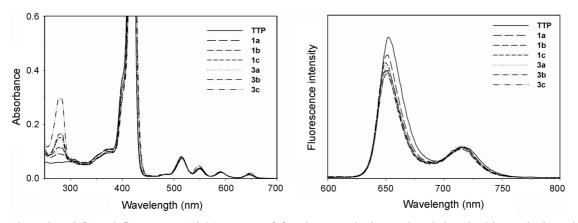


Figure 2. Absorption (left) and fluorescence (right) spectra of free base porphyrin-cored arylether dendrimers 1a-1c and 3a-3c in dichloromethane.

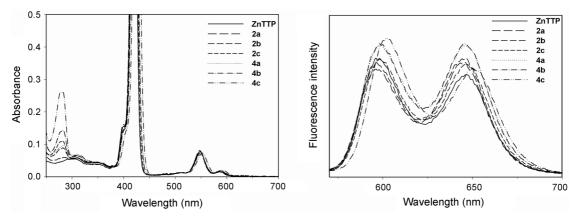


Figure 3. Absorption (left) and fluorescence (right) spectra of zinc porphyrin-cored arylether dendrimers 2a-2c and 4a-4c in dichloromethane.

596 and 646 nm for all zinc porphyrin-cored arylether dendrimers **2a-2c** and **4a-4c**, except the distinct red shift in **4c**. For fluorescence spectra of **2a-2c**, band intensity at 596 nm is lower than ZnTTP and band intensity at 646 nm is higher than ZnTTP. For **4a** and **4b**, fluorescence intensities at both 596 nm and 646 nm are higher than ZnTTP. Fluorescence intensity of **4c** is much higher than ZnTTP at 602 nm, but only a little higher than ZnTTP at 650 nm. Fluorescence quantum yields of **2a-2c** and **4a-4c** are slightly higher than that of ZnTTP and fluorescence intensity ratio of 596 nm to 646 nm differs from one another with generation of dendrimer. Under the dendritic environments, emission efficiencies of zinc porphyrin increases slightly.

However, with increase of the generation of dendron, absorption and fluorescence of porphyrin-cored dendrimers do not significantly change within the experimental error. For example, fluorescence quantum yields of **3a**, **3b**, and **3c** lie in the range of 0.071-0.077 and those of of **4a**, **4b**, and **4c** lie in the range of 0.039-0.042. In other words, absorption and emission properties were affected negligibly with dendritic environments.

Further studies with zinc porphyrin-cored arylether dendrimer **4c** such as the introduction of functional moieties through terminal vinyl groups, the formation of caged zinc porphyrin by intramolecular polymerization of terminal allyl groups with Grubbs' Ru catalyst, and noncovalent interaction with electron acceptors are under investigation.

In summary, arylether dendrimers with multiple vinyl groups in the periphery, and porphyrin or zinc porphyrin in the core 1a-1c, 2a-2c, 3a-3c, and 4a-4c were prepared and their photophysical properties and the influence of dendritic environments were investigated. Absorption spectra are similar for all porphyrin-cored arylether dendrimers, except that absorption intensity at 280 nm increases in the higher generation of dendrimer. Fluorescence spectra are similar with two bands for all porphyrin-cored arylether dendrimers, although fluorescence intensity ratio of shorter wavelength emission band to longer wavelength band varies with the generation of dendrimer. Fluorescence quantum yields of free-base porphyrin dendrimers 1a-1c and 3a-3c are lower than that of TTP. Under the dendritic environments, emission efficiencies of zinc porphyrin dendrimers 2a-2c and 4a-4c are slightly higher than that of ZnTTP. However, absorption and emission properties were affected negligibly with dendritic environments.

Acknowledgments. This work was supported by the Korea Science and Engineering Foundation (KOSEF) grant

#### 1358 Bull. Korean Chem. Soc. 2008, Vol. 29, No. 7

funded by the Korea government (MOST) (No. R01-2006-000-10262-0) and also supported by the Ministry of Education, Science Technology (MEST) and Korea Industrial Technology Foundation (KOTEF) through the Human Resource Training Project for Regional Innovation.

#### References

- 1. Fox, M. A.; Chanon, M. *Photoinduced Electron Transfer Part A-D*; Elsevier: Amsterdam, 1988.
- 2. Wasielewski, M. R. Chem. Rev. 1992, 92, 435.
- Gust, D.; Moore, T. A.; Moore, A. L. Acc. Chem. Res. 1993, 26, 198 and 2001, 34, 40.
- 4. Guldi, D. M. Chem. Soc. Rev. 2001, 31, 22.
- 5. Imahori, H. Org. Biomol. Chem. 2004, 2, 1425.
- Newkome, G. R.; Moorefield, C. N.; Vögtle, F. Dendrimers and Dendrons-Concepts, Synthesis, Applications; Wiley-VCH: Weinheim, 2001.
- Balzani, V.; Ceroni, P.; Juris, A.; Venturi, M.; Campagna, S.; Puntoriero, F.; Serroni, S. *Coord. Chem. Rev.* 2001, 219-221, 545.
- Kozaki, M.; Akita, K.; Suzuki, S.; Okada, K. Org. Lett. 2007, 9, 3315.
- Larsen, J.; Brueggemann, B.; Sly, J.; Crossley, M. J.; Sundstroem, V.; Aakesson, E. *Chem. Phys. Lett.* **2006**, *433*, 159.
- Campidelli, S.; Sooambar, C.; Diz, E. L.; Ehli, C.; Guldi, D. M.; Prato, M. J. Am. Chem. Soc. 2006, 128, 12544.
- Li, W.-S.; Kim, K. S.; Jiang, D.-L.; Tanaka, H.; Kawai, T.; Kwon, J. H.; Kim, D.; Aida, T. J. Am. Chem. Soc. 2006, 128, 10527.
- 12. Cho, S.; Li, W.-S.; Yoon, M.-C.; Ahn, T. K.; Jiang, D.-L.; Kim, J.; Aida, T.; Kim, D. *Chem.-Eur. J.* **2006**, *12*, 7576.
- Oar, M. A.; Dichtel, W. R.; Serin, J. M.; Fréchet, J. M. J.; Rogers, J. E.; Slagle, J. E.; Fleitz, P. A.; Tan, L.-S.; Ohulchanskyy, T. Y.; Prasad, P. N. *Chem. Mater.* **2006**, *18*, 3682.
- Ogasawara, S.; Ikeda, A.; Kikuchi, J.-i. *Chem. Mater.* 2006, 18, 5982.
- 15. Figueira-Duarte, T. M.; Clifford, J.; Amendola, V.; Gégout, A.;

So-yeon Lim et al.

Olivier, J.; Cardinali, F.; Meneghetti, M.; Armaroli, N.; Nierengarten, J.-F. *Chem. Commun.* **2006**, 2054.

- Flamigni, L.; Talarico, A. M.; Ventura, B.; Sooambar, C.; Solladie, N. Eur. J. Inorg. Chem. 2006, 2155.
- 17. Mo, Y.-J.; Jiang, D.-L.; Uyemura, M.; Aida, T.; Kitagawa, T. J. Am. Chem. Soc. 2005, 127, 10020.
- Capitosti, G. J.; Cramer, S. J.; Rajesh, C. S.; Modarelli, D. A. Org. Lett. 2001, 3, 1645.
- Sadamoto, R.; Tomioka, N.; Aida, T. J. Am. Chem. Soc. 1996, 118, 3978.
- Tsuda, A.; Alam, M. A.; Harada, T.; Yamaguchi, T.; Ishii, N. Angew. Chem. Int. Ed. 2007, 46, 8198.
- 21. Lee, D.-I.; Goodson, T., III J. Phys. Chem. B 2006, 110, 25582.
- Li, Y.; Rizzo, A.; Salerno, M.; Mazzeo, M.; Huo, C.; Wang, Y.; Li, K.; Cingolani, R.; Gigli, G. Appl. Phys. Lett. 2006, 89, 1.
- 23. Oh, J. B.; Kim, Y. H.; Nah, M. K.; Kim, H. K. J. Luminescence 2005, 111, 255.
- 24. Shinoda, S. J. Inclusion Phenom. Macrocycl. Chem. 2007, 59, 1.
- Li, W.-S.; Jiang, D.-L.; Suna, Y.; Aida, T. J. Am. Chem. Soc. 2005, 127, 7700.
- Zimmerman, S. C.; Wendland, M. S.; Rakow, N. A.; Zharov, I.; Suslick, K. S. *Nature* 2002, *418*, 399.
- 27. Oar, M. A.; Serin, J. M.; Dichtel, W. R.; Fréchet, J. M. J.; Ohulchanskyy, T. Y.; Prasad, P. N. *Chem. Mater.* **2005**, *17*, 2267.
- 28. Kernag, C. A.; McGrath, D. V. Chem. Commun. 2003, 1048.
- Chavan, S. A.; Maes, W.; Gevers, L. E. M.; Wahlen, J.; Vankelecom, I. F. J.; Jacobs, P. A.; Dehaen, W.; De Vos, D. E. *Chem.-Eur. J.* 2005, *11*, 6754.
- Wendland, M. S.; Zimmerman, S. C. J. Am. Chem. Soc. 1999, 121, 1389.
- Shin, E. J.; Kim, D. J. Photochem. Photobiol. A: Chemistry 2002, 152, 25.
- 32. Shin, E. J. Bull. Korean Chem. Soc. 2006, 27, 751.
- Proni, G.; Pescitelli, G.; Huang, X.; Nakanishi, K.; Berova, N. J. Am. Chem. Soc. 2003, 125, 12914.
- 34. Shon, Y.-S.; Choi, D. Chem. Lett. 2006, 644.
- Choi, D.; Lee, J.-h.; Shin, K.-h.; Shin, E. J. Bull. Korean Chem. Soc. 2007, 28, 983.