Notes

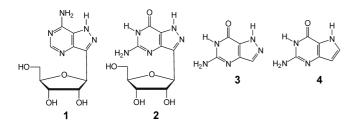
An Alternative Synthesis of 5-Aminopyrazolo[4,3-d]pyrimidin-7(6H)-one

Jae-Woo Choi, Yonghan Kang,* and Daejin Baek*

Department of Chemistry and Applied Chemistry, Hanyang University, Ansan, Kyunggi-do 426-791, Korea [†]Department of Chemistry, Hanseo University, Soesan, Choongchungnam-do 356-706, Korea Received April 25, 2003

Key Words : 5-Aminopyrazolo[4,3-*d*]pyrimidin-7(6*H*)-one, Guanine analogue, *C*-Nucleoside, Formycin, Benzylurea

The naturally occurring adenosine analog *C*-nucleoside formycin¹ (1) isolated from the rice mold, *Norcardia interforma*, is constituted with β -D-ribofuranose and 7amino-1*H*-pyrazolo-[4,3-*d*]pyrimidine and has showed antitumor, antibacterial, antifungal, and antiviral activities.^{2,3} A variety of biological effects of formycin (1) has led interests derivatives of 1.⁴⁻⁷ *C*-Nucleoside guanosine analogue 5-amino-3-(β -D-ribofuranosyl)-pyrazolo[4,3-*d*]pyrimidin-7(6*H*)-one (2) has been prepared from 1. However, the synthetic route using an initial ring opening of 1 followed by a series of chemical transformation and subsequent ring closure afforded 2 in poor overall yield.⁴



Derivatives of guanosine widely studied as potential antitumor agents and as probes in biological reactions⁸ have prompted our research to focus on the synthesis of 5-aminopyrazolo[4,3-*d*]-pyrimidin-7(6*H*)-one (**3**). The synthesis of **3** was first reported by Rose.⁹ However, this method provides a very low yield of **3** with byproducts forcing us to investigate an alternate synthetic route.

Results and Discussion

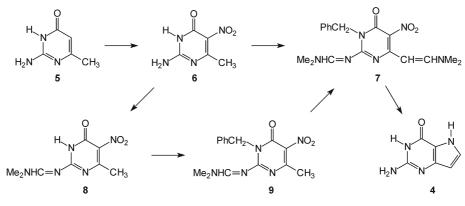
Recently, the synthesis of 9-deazaguanine (**4**), pyrrolo[3,2-d]-pyrimidine ring system was developed¹⁰ by using the commercially available 2-amino-6-methylpyrimidin-4(3*H*)-one (**5**) as a starting material, and this procedure (Scheme 1) was expected to be very efficient in synthesizing our target molecule **3**.

The treatment of **6** with 2.2 equivalent of *N*,*N*-dimethylformamide dimethyl acetal at room temperature provided the corresponding 2-(dimethylamino)methyleneimino derivative **8**, which was converted to 3-benzyl-2-[(dimethylamino)methyleneimino]-5-nitro-6-methylpyrimidin-4-one (**9**) by treating with benzyl chloride in the presence of DBU.¹⁰

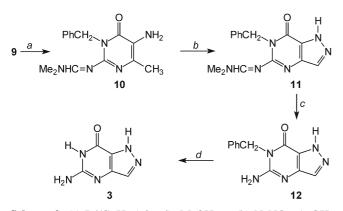
5-Amino-3-benzyl-2-[(dimethylamino)methyleneimino]-6-methylpyrimidin-4-one (**10**) was produced with a high yield on catalytic reduction. After diazotiation of the 5amino group of **10**, the diazonium intermediate was converted to 6-benzyl-5-[(dimethylamino)methyleneimino]pyrazolo[4,3-*d*]pyrimidin-7-one (**11**) *in situ* by intramolecular cyclization due to the coupling reaction between the 6methyl group and 5-diazo function in acidic medium (Scheme 2).

¹H-NMR spectrum of **11** showed a singlet peak of an aromatic proton due to a C3 position at 8.31 ppm, which was not detected in previous compounds **6-10**.

Debenzylation of 5-amino-6-benzylpyrazolo[4,3-d]pyrimidin-7-one (12) on catalytic reduction with palladium on



Scheme 1



Scheme 2. (a) Pd/C, H₂ (60 psi), MeOH, rt; (b) NaNO₂, AcOH, ~10 $^{\circ}$ C, 3 h; (c) NH₃/MeOH, rt, 3 h; (d) HCO₂NH₄, MeOH, Pd/C, reflux.

carbon and ammonium formate under reflux provided the target compound, 5-aminopyrazolo[4,3-d]pyrimidin-7(6*H*)-one (**3**) in excellent yield.

Various kinds of DMF dialkyl acetal have been used for the protection of the amino group by formation of the corresponding imines since imines are easily hydrolyzed to the starting amine in acidic or basic medium.¹¹⁻¹³ After **11** was treated under various reaction conditions to remove the 2-(dimethylamino)methylene group, 5-amino-6-benzylpyrazolo[4,3-*d*]pyrimidin-7-one (**12**) was obtained when **11** was coupled with saturated methanolic ammonia solution in excellent yield (Scheme 3).

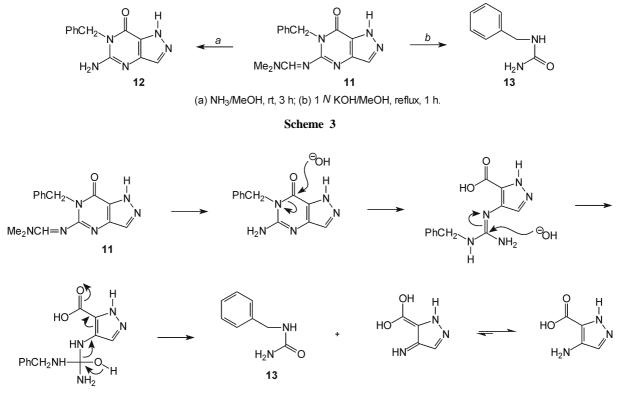
An unexpected pyrimidine ring opening reaction was observed during the treatment of 11 with 1 N mathanolic

potassium hydroxide solution. It was assumed that the ring opening was incurred by the attack of hydroxide anion on the 7-oxo group as shown in Scheme 4 after the 2-(dimethylamino)methylene group of **11** was detached in a relatively strong basic medium.

Experimental Section

All chemicals were used as purchased from commercial sources (Aldrich, Merck, Duksan, and Jin Chemicals). The solvents were purified by distillation and the other reagents were used without further purification. ¹H- and ¹³C-NMR spectra were measured using a Varian Mercury 300. The chemical shifts are reported in ppm (δ), and signals are described as s (singlet), d (doublet), t (triplet), q (quartet), m (multiplet), and bs (broad singlet). Melting points were determined on a Buchi 530 melting point apparatus, and the results were uncorrected. TLC was carried out using Merck silica gel plates (F254) with distilled solvents. Elemental analyses were performed on a Fisons EA 1108.

5-Amino-3-benzyl-2-[(dimethylamino)methyleneimino]-6-methylpyrimidin-4-one (10). Compound **9** (5.2 g, 16.5 mmol) in methanol (250 mL) was hydrogenated using 10% palladium on carbon as catalyst under pressure of 60 psi. The mixture was filtered through Celite, and the filtrate was evaporated to dryness. The crude amine was recrystallized from methanol to give **10** (4.7 g, 90%) as a yellow powder: mp 175 °C; $R_f = 0.36$ (silica gel, dichloromethane : methanol = 10:1, v/v); ¹H NMR (DMSO-d₆) δ 2.09 (s, 2H, 6-CH₃), 2.93 (s, 3H, N-CH₃), 3.05 (s, 3H, N-CH₃), 4.11 (s, 2H, 5-



Scheme 4

Notes

NH₂), 5.33 (s, 2H, CH₂-Ph), 7.19-7.30 (m, 5H, Ph), 8.40 (s, 1H, -CH=N-); ¹³C NMR (DMSO-d₆) δ 19.72, 34.93, 40.70, 45.41, 124.14, 127.04, 127.95, 128.34, 137.14, 138.63, 148.81, 156.23, 158.63; MS: m/z 285 (M). Anal. Calcd. For C₁₅H₁₉N₅O: C, 63.14; H, 6.71; N, 24.54. Found: C, 62.89; H, 6.89; N, 24.27.

6-Benzyl-5-[(dimethylamino)methyleneimino]pyrazolo[4, 3-d]-pyrimidin-7-one (11). To a solution of 10 (7 g, 24.5 mmol) in acetic acid (50 mL) was added sodium nitrite in water (50 mL, 20%, w/v) dropwise at a temperature maintained below 10 °C. After being stirred below 10 °C for 3 h, the reaction mixture was poured into ice-water and neutralized with saturated sodium bicarbonate solution. The precipitation was filtered and washed with water and ethanol. The solid residue was recrystallized from methanol, affording 11 (7.1 g, 98%) as a yellow powder: mp 198 °C; R_f = 0.36 (silica gel, dichloromethane : methanol = 15 : 1, v/v); ¹H NMR (DMSO-d₆) δ 3.11 (s, 3H, N-CH₃), 3.27 (s, 3H, N-CH₃), 5.37 (s, 2H, Ph-CH₂), 7.23-7.36 (m, 5H, Ph), 8.31 (s, 1H, 3-CH=), 8.80 (s, 1H, -CH=N-); 13 C NMR (DMSO-d₆) δ 35.76, 45.38, 125.63, 126.27, 126.92, 127.37, 128.08, 136.86, 144.21, 158.30, 159.68, 160.21; MS: m/z 297 (M). Anal. Calcd. For C15H16N6O: C, 60.80; H, 5.44; N, 28.36. Found: C, 60.71; H, 5.53; N, 28.16.

5-Amino-6-benzylpyrazolo[**4**,**3**-*d*]**pyrimidin-7-one** (**12**). A solution of **11** (3 g, 10 mmol) in methanolic ammonia saturated at 0 °C was stirred in a pressure bottle at room temperature for 3 h and evaporated to dryness. The precipitate was filtered and recrystallized from water to afford **12** (1.54 g, 63%) as a yellow powder: mp > 300 °C; R_f = 0.49 (silica gel, dichloromethane : methanol = 9 : 1); ¹H NMR (DMSO-d₆) δ 5.25 (s, 2H, CH₂-Ph), 7.30-7.35 (m, 5H, Ph), 8.00-8.50 (bs, 3H, 3-CH= and -NH₂); ¹³C NMR (DMSO-d₆) δ 44.25, 124.24, 125.54, 126.49, 127.24, 128.31, 134.57, 145.89, 156.60, 157.59; MS: m/z 241 (M). Anal. Calcd. For C₁₂H₁₁N₅O: C, 59.74; H, 4.60; N, 29.03. Found: C, 59.43; H, 4.83; N, 28.72.

Benzylurea (13). A solution of **11** (0.5 g, 1.69 mmol) in 1 N methanolic potassium hydroxide solution (30 mL) was heated under reflux for 1 h and allowed to cool to room temperature. The reaction mixture was evaporated to dryness and then placed in hot water and neutralized with acetic acid. The precipitate was filtered and washed with water to give **13** (0.16 g, 64%) as a white powder: mp 173 °C; $R_f = 0.63$ (silica gel, dichloromethane : methanol = 9 : 1); ¹H NMR

(DMSO-d₆) δ 4.20 (d, 2H, Ph-CH₂, J = 3.52 Hz), 5.50 (s, 2H, NH₂), 6.40 (s, 1H, -NH) 7.20-7.38 (m, 5H, Ph).

5-Aminopyrazolo[**4**,**3**-*d*]**pyrimidin-7**(*6H*)-one (**3**). To a suspension of **12** (1.4 g, 5.8 mmol) and a small amount of 10 % palladium on carbon in methanol (50 mL) was added ammonium formate (1.83 g, 29 mmol) under nitrogen atmosphere. The reaction mixture was heated under reflux for 7 h and then filtered through Celite. The filtrate was evaporated to dryness. The residue was suspended in water (20 mL) to remove the excess ammonium formate. The precipitate was filtered and washed with water to give **3** (0.83 g, 95%) as a brown powder: mp > 300 °C; R_f = 0.53 (silica gel, dichloromethane : methanol = 5 : 1); ¹H NMR (DMSO-d₆) δ 7.21 (bs, 2H, NH₂), 8.01 (s, 1H, -CH=N-). Anal. Calcd. For C₅H₅N₅O: C, 39.74; H, 3.33; N, 46.34. Found: C, 39.51; H, 3.63; N, 45.95.

Acknowledgement. The work in this paper was supported by Hanyang University, Korea, in the program year of 2001.

References

- Hori, M.; Ito, E.; Takita, T.; Koyama, G.; Umezawa, H. J. Antibiot. Ser. A 1964, 17, 96.
- Suhadolnik, R. J. Nucleosides as Biological Probes; Wiley: New York, 1979; p 172.
- Carson, D.; Chang, K.-P. Biochem. Biophys. Res. Commun. 1981, 100, 1377.
- Lewis, A. F.; Townsend, L. B. J. Am. Chem. Soc. 1982, 104, 1073.
- Ellames, G.; Newington, I.; Stobie, A. J. Chem. Soc., Perkin Trans. 1 1985, 2087.
- Buchanan, J.; Smith, A.; Wightman, R. J. Chem. Soc., Perkin Trans. 1 1986, 1267.
- Buchanan, J.; Harrison, M.; Wightman, R. J. Chem. Soc. Perkin Trans. 1 1989, 925.
- Townsend, L. B.; Cline, B. L.; Panzica, R. P.; Fagerness, P. E.; Roti, L. W.; Stoeckler, J. D.; Crabtree, G. W.; Parks, R. E. In *Lectures in Heterocyclic Chemistry*; Castle, R. N.; Lalezari, I., Eds.; Hetero. Corp.: Orem, UT, 1978; Vol. 4, pp S-78.
- 9. Rose, F. L. J. Chem. Soc. 1952, 3448.
- Gibson, E. S.; Lesiak, K.; Watanabe, K. A.; Gudas, L. J.; Pankiewicz, K. W. Nucleosides & Nucleotides 1999, 18, 363.
- 11. Zemlicka, J. Collection Czechosolv. Chem. Commun. 1963, 28, 1060.
- 12. Toste, D.; Mcnulty, J.; Still, W. J. Synthetic Communications 1994, 24, 1617.
- Taylor, E. C.; Young, W. B.; Ward, C. C. *Tetrahedron Lett.* 1993, 34, 4595.